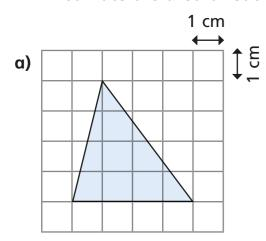
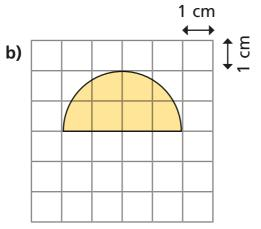
## Area of irregular shapes



On the grid, the area of each square is 1 cm<sup>2</sup> Estimate the area of each shape.

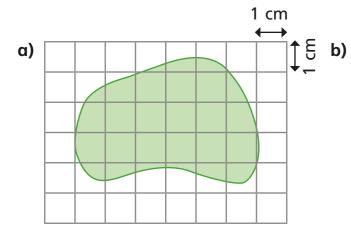


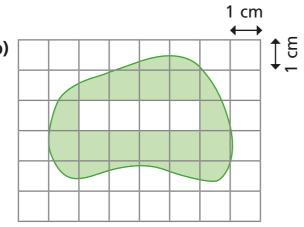


8 cm<sup>2</sup>

6 cm<sup>2</sup>

Mo draws two shapes on a cm² grid. Estimate the area of each shape.





20cm2

16cm2

How did you estimate the area of b)? Talk about it with your partner.



a) On the grid below, draw around your closed hand and estimate the area.





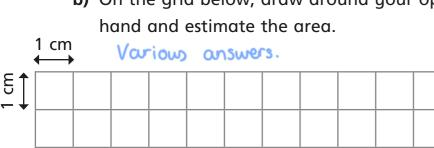
1 cm ←→	Variows	Cunswers				

	- 1
	- 1
	- 1
	- 1
	- 1

**b)** On the grid below, draw around your open



hand and estimate the area.





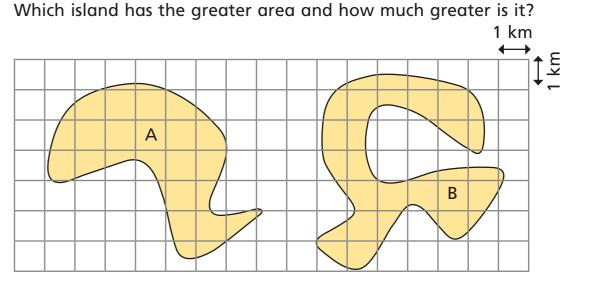
c) Compare your estimates for a) and b). Do you notice anything?



Here is the outline of two islands.

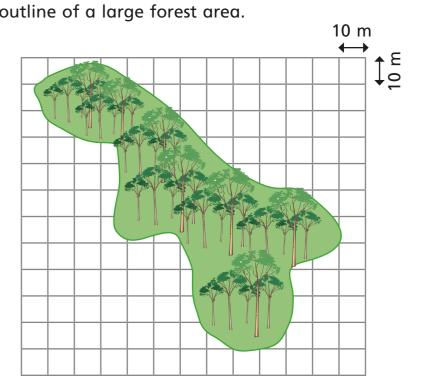
Each square represents 1 km<sup>2</sup> of land.

Which island has the greater area and how much greater is it?



B has a greater area by approximately 2 km²

This is the outline of a large forest area.



Estimate the area of the forest.

4600m<sup>2</sup>



